
## Jukebox - Samba Plus



- Square Tower (1.5m)
- Slide (1.5m)
- Climbing Wall (1.5m)
- Rope Climb (1.5m)
- Tunnel Access









Option C-. Green (Shown)

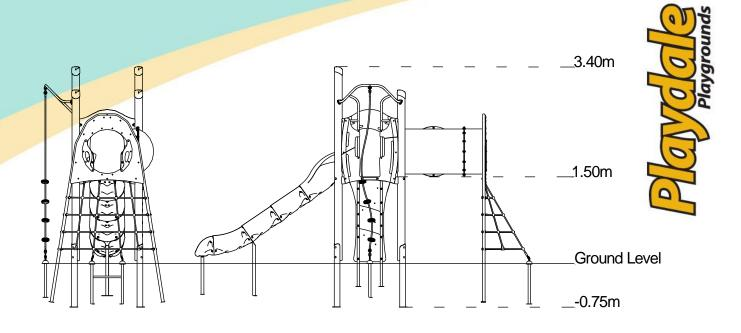
## Code - JB/SAM/\*1 Age 5-12 years Materials Laminated Timber Compact Grade Laminate (CGL) Galvanised or Painted Mild Steel

Nylon Steel Cored Rope LLDPE Slide Stainless Steel Various Plastic Mouldings

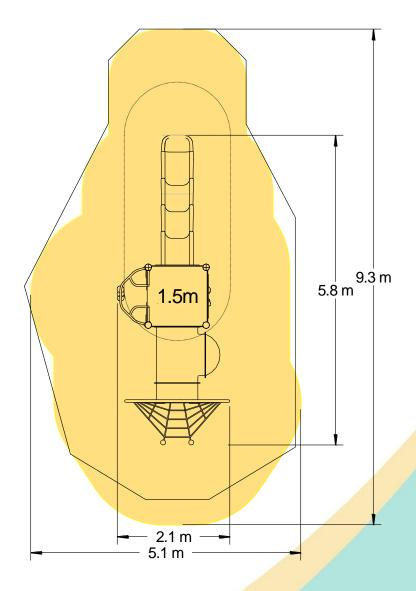
Technical Information		
Equipment Dimensions		
Length / Width / Height	5.9m x 2.2m x 3.4m	
Surfacing and Area Required		
Recommended Minimum Space L/W/H	9.7m x 5.9m x 4.6m	
Max Gradient of Ground	1 in 50	
Free Height of Fall	1.5m	
Impact Area	34.29m <sup>2</sup>	
Synthetic Area (i.e. EPDM / Wetpour / Synthetic Grass etc.)	33.66m²	
Loosefill at 250mm (i.e. Bark / Cushionfall / Sand)	11m³	
1m x 1m Grassmats	44m <sup>2</sup>	
Installation Information	Steel Ground Fixed	Surface Fixed (if different)
Installation Time	2 Person(s) 8 Hour(s)	
Overall Weight	451kg	
Heaviest Part	40kg	
Largest Part	3.4m x 1.0m x 1.7m	
Longest Part	3.4m	
Concrete Required	0.8m³	
Certified to EN 1176		

Click here for more information & downloads









Click here for more information & downloads

